# GROTOGAL CREATURES

## L G V

#### with Troy Emery

Some animals need our help. Planting trees, recycling and conserving water are some things we can do to care for animals and the environment. Melbourne artist Troy Emery shares a way to show everyone the importance of creatures in this art activity. Colour, cut and collage an animal face using different animal parts to make your own creature.


#### You will need:


- \* A colour printout of these animal templates
- Coloured pencils or markers
- Scissors
- **Glue**
- Cardboard

#### Get started

- Thoose one of the animal face shapes provided and cut it out.
- Add your favourite animal texture. It could be fur, feathers, scales or anything you like! You will find some ideas below.
- Solution Create a strange new creature by choosing some animal facial features to cut out and stick onto your animal face.
- To make your animal face sturdier, glue it onto some cardboard and cut off the excess.
- Your animal face is ready! You might like to create a handle by taping a pencil or popsicle stick to the back.






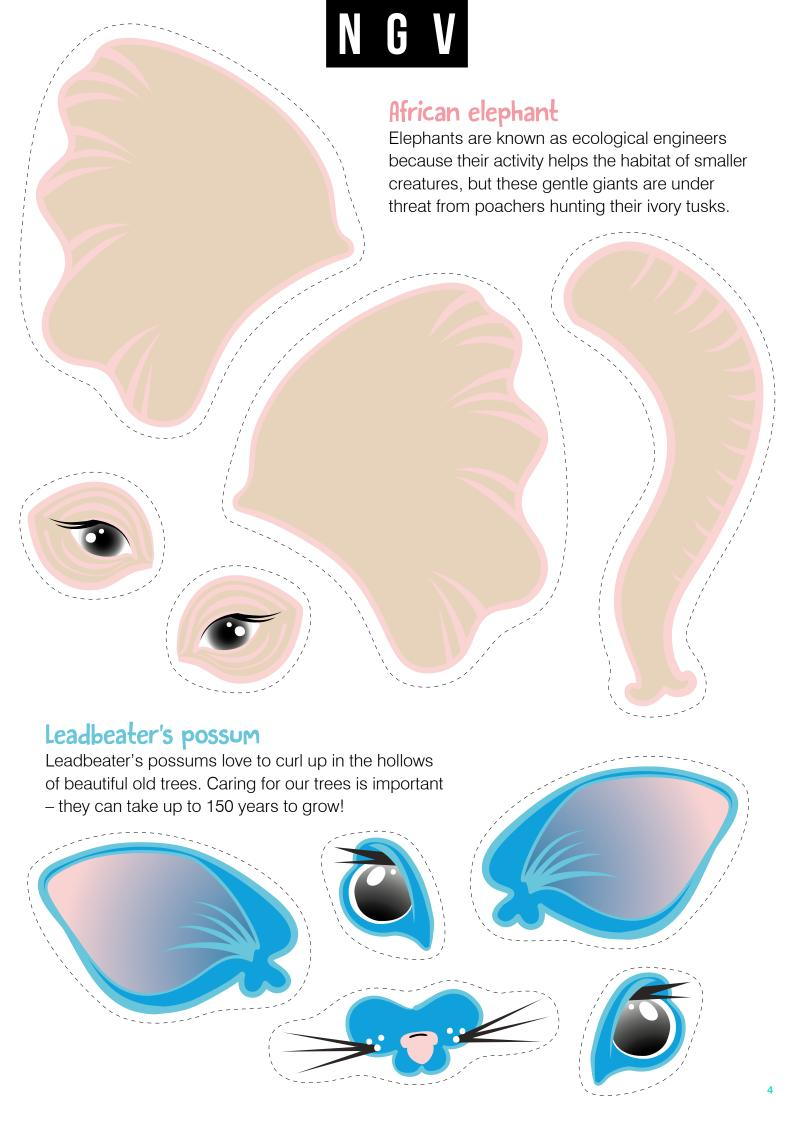






## N G V





### N G V

